

480W Constant Voltage + Constant Current LED Driver **HLG-480H** series







🖯 🗇 🔟 selv 1P65 1P67 🕞

• Type "HL" for use in Class I, Division 2

MW Search: <u>https://www.meanwell.com/serviceGTIN.aspx</u>

hazardous(Classified) location

Applications

LED greenhouse lighting

· LED statium lighting

LED mining lighting

GTIN CODE

· LED Harbour

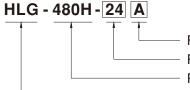
Features

- Constant Voltage + Constant Current mode output
- * Metal housing with class ${\mathbb I}$ design
- Built-in active PFC function
- · IP67 / IP65 design for indoor or outdoor installations
- Function options: output adjustable via potentiometer;
 3 in 1 dimming (dim-to-off, isolated design); smart timer dimming; junction box
- Typical lifetime > 62000 hours
- 7 years warranty (Note.9)

Description

HLG-480H series is a 480W AC/DC LED driver featuring the dual mode constant voltage and constant current output. HLG-480H operates from 90 ~ 305VAC and offers models with different rated voltage ranging between 24V and 54V. Thanks to the high efficiency up to 95.5%, with the fanless design, the entire series is able to operate for -40° C ~ $+90^{\circ}$ C case temperature under free air convection. The design of metal housing and IP67/IP65 ingress protection level allows this series to fit both indoor and outdoor applications.HLG-480H is equipped with various function options, such as dimming methodologies, so as to provide the optimal design flexibility for LED lighting system.

Model Encoding



Function options Rated output voltage (24V/30V/36V/42V/48V/54V) Rated wattage Series name

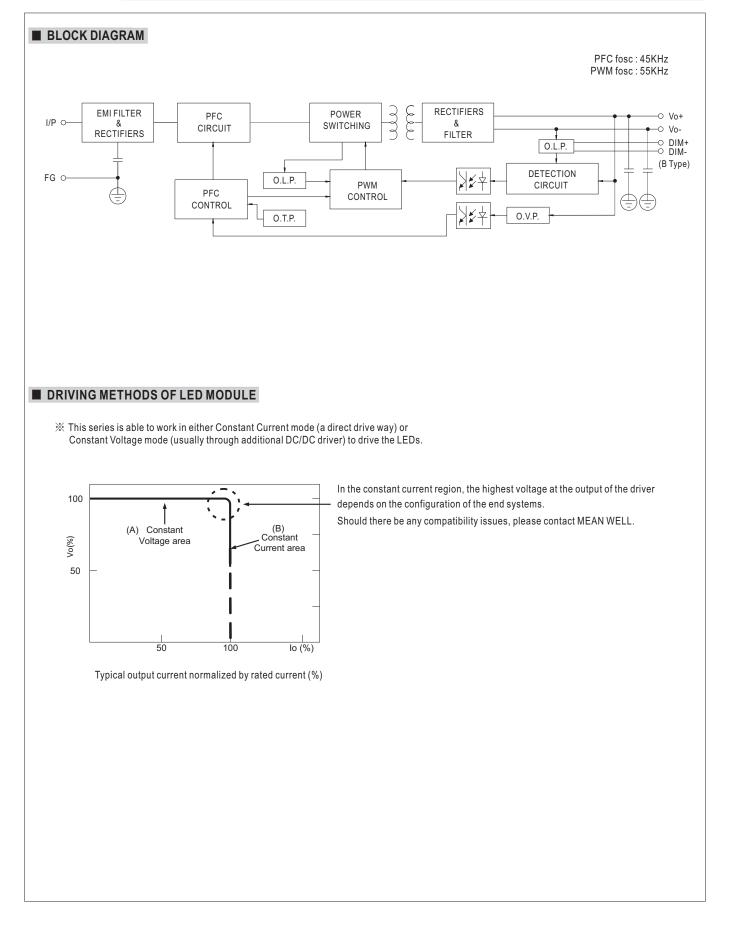
Туре	IP Level	Function	Note
Blank	IP67	Io and Vo fixed	In Stock
A	IP65	Io and Vo adjustable through built-in potentiometer	In Stock
В	IP67	3 in 1 dimming function (0~10VDC, 10V PWM signal and resistance)	In Stock
AB	IP65	Io and Vo adjustable through built-in potentiometer & 3 in 1 dimming function (0~10Vdc, 10V PWM signal and resistance)	In Stock
Dx	IP67	Built-in Smart timer dimming function by user request.	By request
D2	IP67	Built-in Smart timer dimming and programmable function.	In Stock



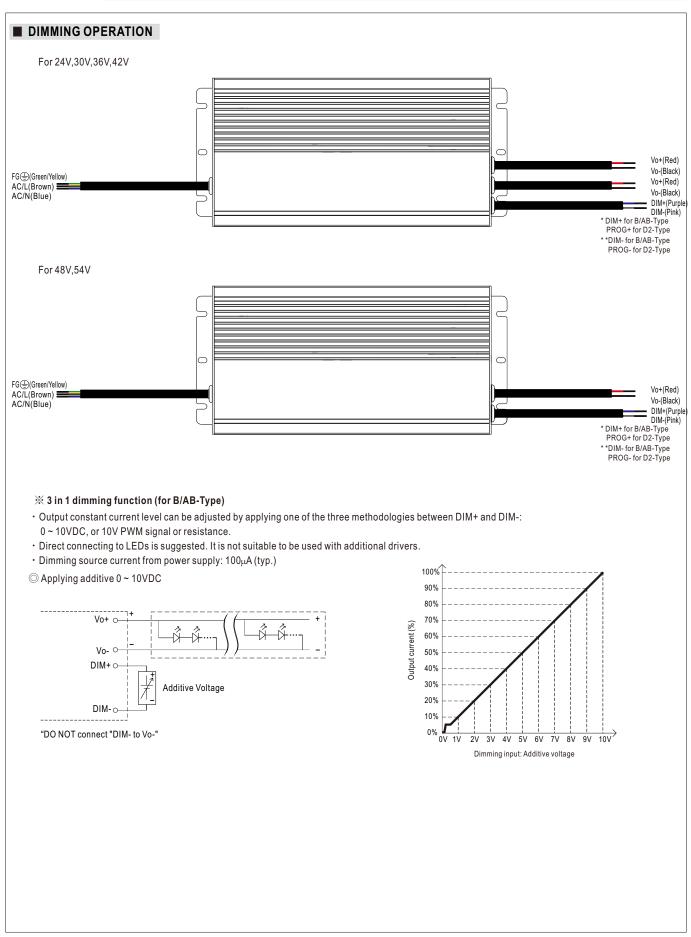
SPECIFICATION

MODEL	I		HLG-480H-24	HLG-480H-30	HLG-480H-36	HLG-480H-42	HLG-480H-48	HLG-480H-54	
	DC VOLTAGE		24V	30V	36V	42V	48V	54V	
-	CONSTANT CURRENT	REGION Note.4	12~24V	15 ~ 30V	18~36V	21~42V	24 ~ 48V	27 ~ 54V	
	RATED CURRENT	•	20A	16A	13.3A	11.4A	10A	8.9A	
	RATED POWER		480W	480W	478.8W	478.8W	480W	480.6W	
	RIPPLE & NOISE (mov) Note 0		200mVp-p					
	RIPPLE & NUISE (max.) Note.2			250mVp-p	250mVp-p	250mVp-p	350mVp-p	
	VOLTAGE ADJ. R	ANGE		-Type only (via built-	,				
			20.4 ~ 25.2V	25.5 ~ 31.5V	30.6 ~ 37.8V	35.7 ~ 44.1V	40.8 ~ 50.4V	45.9 ~ 56.7V	
OUTPUT			Adjustable for A/AB	-Type only (via built-	in potentiometer)				
	CURRENT ADJ. RANGE VOLTAGE TOLERANCE Note.3		10~20A	8~16A	6.6~13.3A	5.7 ~ 11.4A	5~10A	4.4~8.9A	
			±1.0%	±1.0%	±1.0%	±1.0%	±1.0%	±1.0%	
	LINE REGULATION		±0.5%	±0.5%	±0.5%	±0.5%	±0.5%	±0.5%	
	LOAD REGULATION		±0.5%	±0.5%	±0.5%	±0.5%	±0.5%	±0.5%	
					-0.070		-0.070	20.070	
			500ms, 80ms 115VAC/230VAC						
	HOLD UP TIME (Typ.)		16ms 115VAC/23	OVAC					
	VOLTAGE RANGE Note.5		90 ~ 305VAC 127 ~ 431VDC						
			(Please refer to "STATIC CHARACTERISTIC" section)						
	FREQUENCY RAN	IGE	47 ~ 63Hz						
			PE≥0.98/115VAC	PF≧0.97/230VAC, PI	F≥0 95/277VAC @ f	ull load			
	POWER FACTOR	(Тур.)			0				
			`	NER FACTOR (PF) C		ouon)			
	TOTAL HARMONIC	DISTORTION	THD< 20% (@ load≧40% / 115VAC,230VAC,277VAC) (Please refer to "TOTAL HARMONIC DISTORTION (THD)" section)						
			· · · · · · · · · · · · · · · · · · ·		. ,	,			
INPUT	EFFICIENCY	230VAC	94%	94.5%	95%	95%	94.5%	95%	
	(Тур.)	277VAC	94.5%	95%	95.5%	95.5%	95%	95%	
	AC CURRENT (Ty	p.)	5A / 115VAC 2	45A/230VAC 2	A / 277VAC	I			
	INRUSH CURREN	• /	COLD START 35A(tv	idth=1800us measured	at 50% lpeak) at 230V	AC: Per NEMA 410			
	LEAKAGE CURRE	,	COLD START 35A(twidth=1800µs measured at 50% Ipeak) at 230VAC; Per NEMA 410						
			<0.75mA / 277VAC						
	MAX. NO. of PSUs		2unit(circuit breaker of type B) / 3units(circuit breaker of type C) at 230VAC						
	CIRCUIT BREAKE	R	Zunnionoun oreaner of type D/ Jounnolonoun oreaner of type C/ at 250 VAC						
	OVER CURRENT		95~108%						
	OVER CORRENT		Constant current limiting, recovers automatically after fault condition is removed						
	SHORT CIRCUIT		Constant current lim	iting, recovers autom	atically after fault con	dition is removed			
PROTECTION			27 ~ 33V	33 ~ 40V	40 ~ 50V	46 ~ 55V	53~63V	60~70V	
	OVER VOLTAGE					40 000	00 000	00 101	
			Shut down output voltage, re-power on to recovery						
	OVER TEMPERAT	URE	Shut down output voltage, re-power on to recovery						
	WORKING TEMP.		Tcase= -40 ~ +90°C (Please refer to "OUTPUT LOAD vs TEMPERATURE" section)						
	MAX. CASE TEMP.		Tcase= +90°C						
	WORKING HUMID	ITY	20 ~ 95% RH non-condensing						
ENVIRONMENT	STORAGE TEMP., HUMIDITY		-40 ~ +80°C, 10 ~ 95% RH non-condensing						
	TEMP. COEFFICIE		±0.02%/°C (0 ~ 60°C)						
	VIBRATION		10 ~ 500Hz, 5G 12min./1cycle, period for 72min. each along X, Y, Z axes						
	SAFETY STANDARDS		UL8750(type"HL"), CSA C22.2 No. 250.13-12; ENEC BS EN/EN61347-1, BS EN/EN61347-2-13 independent, BS EN/EN62384; CB10510 14 CB10510 1/B65 or D67, EAC TP TC 004 AS/NZS IEC 61347 2 13:2013 AS/NZS 61347 1:2016; KC61347 1						
			GB19510.14,GB19510.1;IP65 or IP67, EAC TP TC 004,AS/NZS IEC 61347.2.13:2013,AS/NZS 61347.1:2016;KC61347-1, KC61347-2-13(except for AB Dx D2,type) I61347-1(H29) I61347-2-13(H29)(for Blank/A-type) approved						
			KC61347-2-13(except for AB,Dx,D2-type), J61347-1(H29), J61347-2-13(H29)(for Blank/A-type) approved						
	WITHSTAND VOL	IAGE	I/P-O/P:3.75KVAC I/P-FG:2KVAC O/P-FG:1.5KVAC						
SAFETY &	ISOLATION RESIS	STANCE	I/P-O/P, I/P-FG, O/P-FG:100M Ohms / 500VDC / 25°C/ 70% RH						
EMC			Compliance to BS EN/EN55015, BS EN/EN61000-3-2 Class C (@ load≧50%) ; BS EN/EN61000-3-3;GB17743, GB17625.1,						
	EMC EMISSION		EAC TP TC 020;KC KN15,KN61547(except for AB,Dx,D2-type),J55015(H29)(for Blank/A-type)						
			Compliance to BS EN/EN61000-4-2,3,4,5,6,8,11, BS EN/EN61547, light industry level (surge immunity Line-Earth 4KV,						
	EMC IMMUNITY		Line-Line 2KV), EAC TP TC 020;KC KN15,KN61547(except for AB,Dx,D2-type),J55015(H29)(for Blank/A-type)						
	MTBF		1185.9K hrs min. Telcordia SR-332(Bellcore) ; 95.4K hrs min. MIL-HDBK-217F (25°C)						
OTHERS	DIMENSION		262*125*43.8mm (L*W*H)						
	PACKING		2.8Kg;4pcs/12.2Kg/0.55CUFT						
NOTE	1. All parameters NOT specially mentioned are measured at 230VAC input, rated current and 25°C of ambient temperature.								
	2. Ripple & noise	2. Ripple & noise are measured at 20MHz of bandwidth by using a 12" twisted pair-wire terminated with a 0.1uf & 47uf parallel capacitor.							
	3. Tolerance : includes set up tolerance, line regulation and load regulation.								
	4. Please refer to "DRIVING METHODS OF LED MODULE".								
	5. De-rating may be needed under low input voltages. Please refer to "STATIC CHARACTERISTIC" sections for details.								
	 behaving may be needed under low input voltages. Please felle to STATIC CHARACTERISTIC sections for details. Length of set up time is measured at first cold start. Turning ON/OFF the driver may lead to increase of the set up time. 								
	7. The driver is considered as a component that will be operated in combination with final equipment. Since EMC performance will be affected by the								
			al equipment manufacturers must re-qualify EMC Directive on the complete installation again.						
						•		nently	
	8. To fulfill requirements of the latest ErP regulation for lighting fixtures, this LED driver can only be used behind a switch without permanently connected to the mains.								
			al life expectancy of >62,000 hours of operation when Tcase, particularly (t) point (or TMP, per DLC), is about 75°C or less.						
			ty statement on MEAN WELL's website at http://www.meanwell.com derating of 3.5° C/1000m with fanless models and of 5° C/1000m with fan models for operating altitude higher than 2000m(6500						
		•	•					101 UIAII 2000111(050	
			Ind IP water proof function installation caution, please refer our user manual before using.						
	h#na.//		m/Upload/PDF/LED_EN.pdf r : For detailed information, please refer to https://www.meanwell.com/serviceDisclaimer.aspx File Name:HLG-480H-SPEC 2022-02-1						
			. –	•					

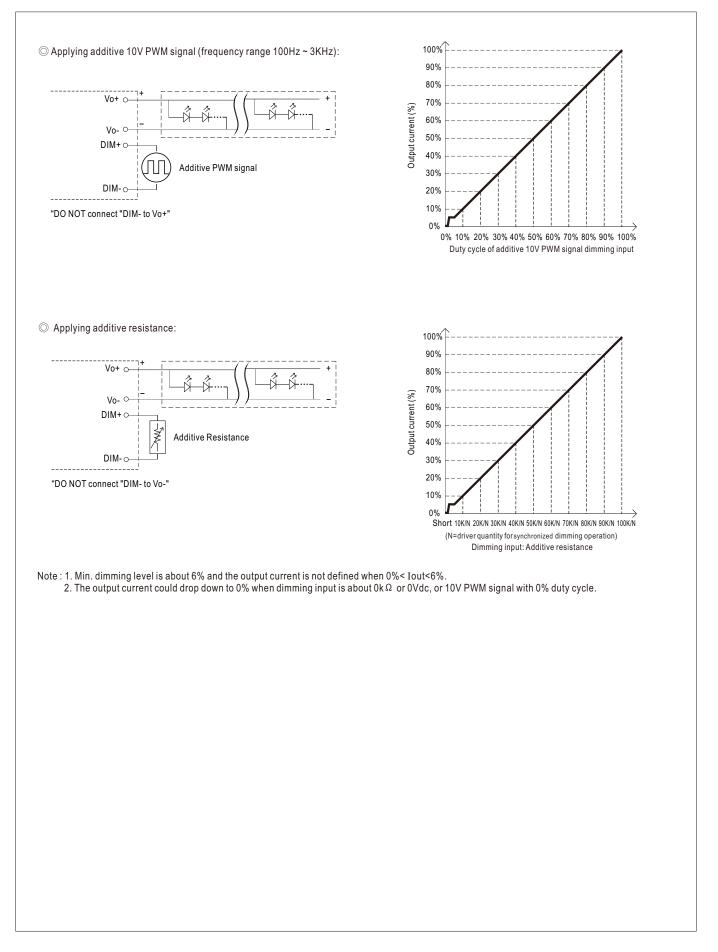










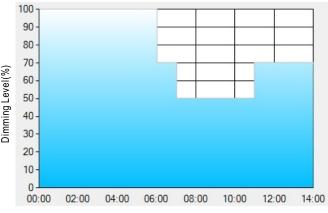




% Smart timer dimming function (for Dxx-Type by User definition)

Ex : O D01-Type: the profile recommended for residential lighting

MEAN WELL Smart timer dimming primarily provides the adaptive proportion dimming profile for the output constant current level to perform up to 14 consecutive hours. 3 dimming profiles hereunder are defined accounting for the most frequently seen applications. If other options may be needed, please contact MEAN WELL for details.



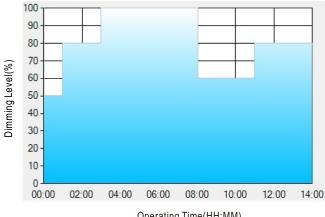
Set up for D01-Type in Smart timer dimming software program:

	T1	T2	Т3	T4
TIME**	06:00	07:00	11:00	
LEVEL**	100%	70%	50%	70%

Operating Time(HH:MM)

**: TIME matches Operating Time in the diagram whereas LEVEL matches Dimming Level.

- Example: If a residential lighting application adopts D01-Type, when turning on the power supply at 6:00pm, for instance:
- [1] The power supply will switch to the constant current level at 100% starting from 6:00pm.
- [2] The power supply will switch to the constant current level at 70% in turn, starting from 0:00am, which is 06:00 after the power supply turns on.
- [3] The power supply will switch to the constant current level at 50% in turn, starting from 1:00am, which is 07:00 after the power supply turns on.
- [4] The power supply will switch to the constant current level at 70% in turn, starting from 5:00am, which is 11:00 after the power supply turns on. The constant current level remains till 8:00am, which is 14:00 after the power supply turns on.



Ex: O D02-Type: the profile recommended for street lighting

Set up for D02-Type in Smart timer dimming software program:

	T1	T2	Т3	Τ4	Τ5
TIME**	01:00	03:00	8:00	11:00	
LEVEL**	50%	80%	100%	60%	80%

Operating Time(HH:MM)

**: TIME matches Operating Time in the diagram whereas LEVEL matches Dimming Level.

Example: If a street lighting application adopts D02-Type, when turning on the power supply at 5:00pm, for instance:

[1] The power supply will switch to the constant current level at 50% starting from 5:00pm.

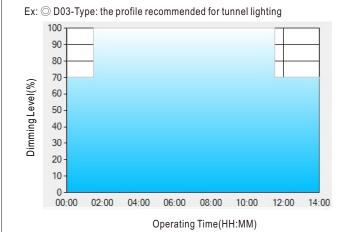
[2] The power supply will switch to the constant current level at 80% in turn, starting from 6:00pm, which is 01:00 after the power supply turns on.

[3] The power supply will switch to the constant current level at 100% in turn, starting from 8:00pm, which is 03:00 after the power supply turns on.

[4] The power supply will switch to the constant current level at 60% in turn, starting from 1:00am, which is 08:00 after the power supply turns on.

[5] The power supply will switch to the constant current level at 80% in turn, starting from 4:00am, which is 11:00 after the power supply turns on. The constant current level remains till 6:30am, which is 14:00 after the power supply turns on.





Set up for D03-Type in Smart timer dimming software program:

	T1	T2	Т3
TIME**	01:30	11:00	
LEVEL**	70%	100%	70%

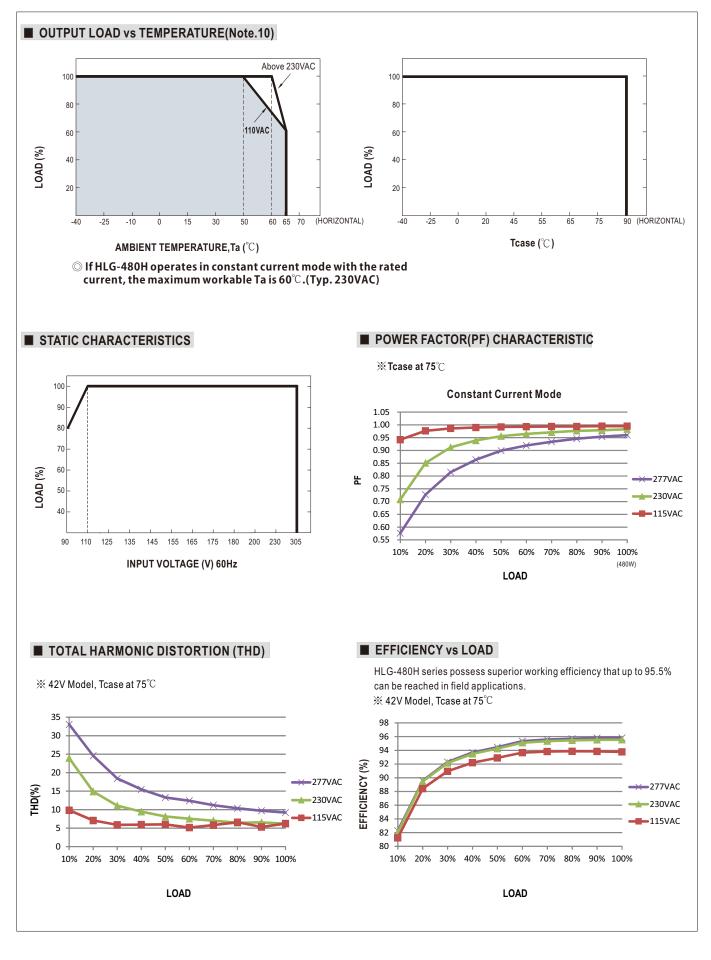
**: TIME matches Operating Time in the diagram whereas LEVEL matches Dimming Level.

Example: If a tunnel lighting application adopts D03-Type, when turning on the power supply at 4:30pm, for instance:

[1] The power supply will switch to the constant current level at 70% starting from 4:30pm.

[2] The power supply will switch to the constant current level at 100% in turn, starting from 6:00pm, which is 01:30 after the power supply turns on.[3] The power supply will switch to the constant current level at 70% in turn, starting from 5:00am, which is 11:00 after the power supply turns on. The constant current level remains till 6:30am, which is 14:00 after the power supply turns on.

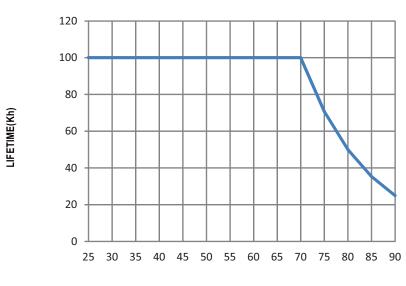






HLG-480H series

■ LIFE TIME



Tcase (°C)



